

M136 - M138 Ardaga Rope Protection

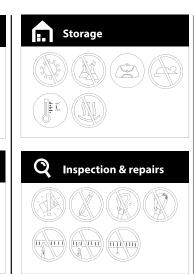
 \prod_{i}

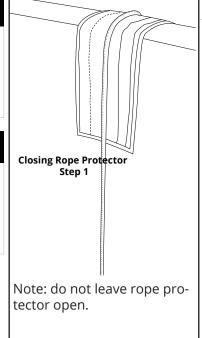


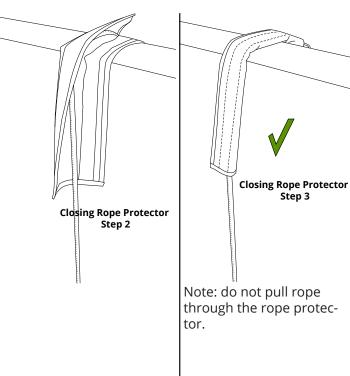
Maintenance

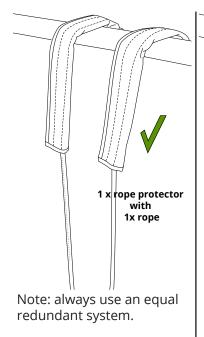




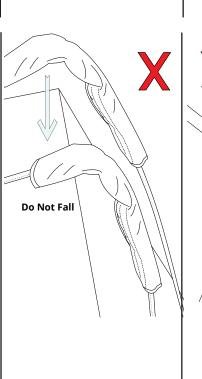


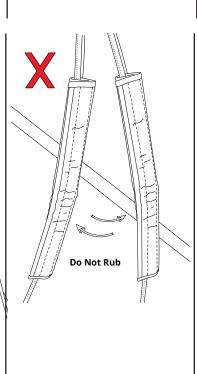


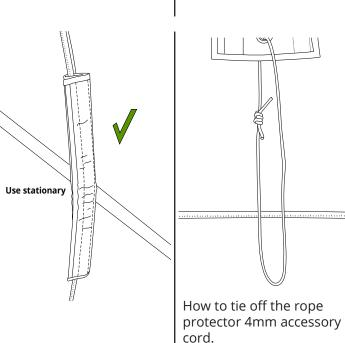


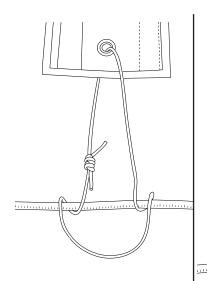


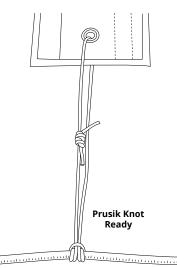












Or use the clip that is provided with the rope protector.

er related activities are inher- the

questions

For complex items such as self-re- Rinse properly in clean cold watractable lifelines please contact ter and, if needed to disinfect, Equipment offered by Eyolf Inc. are us for further details. Before each use a solution of water with warranted against factory defects use, visually inspect to ensure alcohol. Do not use bleach! in workmanship and materials for the product is in serviceable con- Follow these instructions and if in a period of three years from date dition and operates correctly. If doubt about the disinfecting meth- of installation or use by the ownany compromises are found, do od please contact us for further er, provided that this period shall not use the product and retire it. details. Storage - Transportation not exceed three years from the Do not use again until a com- - After cleaning, store unpacked in date of manufacturing (see label petent person states in writ- a cool, dry, dark place away from on product). Upon notice in writing that it is acceptable for use. direct sunlight, excessive heat ing, Eyolf Inc. will promptly repair A pre-use check by the user may sources, sharp edges, vibration or replace all defective items. Eyolf not be applicable if the user is un- or other possible causes of dam- Inc. reserves the right to elect to der the supervision of a competent age. Do not store when wet or in have any defective item returned person or in the case of emergency a damp area >70% Humidity. If a to its plant for inspection before use where the product has been long shelf life is required it is ad-making a repair or replacement. pre-packed or sealed by a compe- visable to store in a moisture-proof This warranty does not cover tent person. Maintenance - Always package, like a polyethylene bag, equipment damages resulting keep the product clean and dry. Read the manual and keep it - from abuse, damage in transit, or Any excess moisture should be re- Keep the user instructions/ other damage beyond the control moved with a clean, dry cloth and information accessible as a of Eyolf Inc. This warranty applies then allowed to dry naturally in a permanent record on- and only to the original purchaser and warm room away from direct heat. off-site. Keep a copy of the man- is only one of applicable to Eyolf Rinse in clean cold water. If still ual with the product at all times, products, and is lieu of all other soiled wash in clean warm water (max. 40°C) with a soft detergent

(within a pH range of 5.5 to 8.5).

Warranty

warranties, expressed or implied.

Warning

Thank you for using an Eyolf prod- Medical condition - It should be ble as they might not be capable or equal, redundant backup system. uct. We have done everything understood that working at height take too long to perform a rescue. Use in extreme environment possible to ensure that the infor- and the use of equipment to do so, Have a suitable rescue plan in place! - Use of any PPE in extreme enmation provided in this manual is involves a certain amount of physical Repairs - Do not make any alter- vironments can be dangerous. It accurate at the time of publication, and mental exertion. Certain med- ations or additions to the product is important to do appropriate However, we do not guarantee ical conditions are a definite con- without the manufacturer's pri- testing before using our prodthat this information will remain tra-indication to the safe use of the or written consent. Repairs shall ucts in environments such as exup to date, as many products and equipment and working at height, only be carried out in accordance treme cold or high temperatures techniques change over time. Training - Training and assess- with manufacturer's procedures. (working temperatures are -30 ment of competency are essen- Without consent, any re- degrees up to 60 degree Celsius). Mountaineering, climbing, cav- tial before using this product. pair or alterations should be Chemicals, dust, sand, other foring, working at height and oth- Users must be aware of done by the manufacturer, eign materials, electrical power, limitations, ent dangerous due to outside and the dangers of misuse. has been tested for specific use, avoided. If you have any quesfactors and hidden risks. Not un- Risk assessment - rescue plan Do not use the product oth- tions contact us and we can derstanding, taking precautions A risk evaluation and a quick re- er than indicated without the help you determine the effects. and eliminating these risks can sponse rescue plan should be in consent of the manufacturer. Inspection - An examination lead to serious injuries and death. place prior to any activities at height. Compatibility - Make sure that should be carried out before For instance, if the risk assessment each item in an assembly can be the product is put into service. If in doubt do not use the product! carried out before the start of work used together and work as a sys- Periodic examinations should shows that loading in the case of tem. Compatibility needs to be take place at least once a year, Contact us if you have any use over an edge is possible, appro- checked prior to use. Check indi- taking into account factors concerns, priate precautions should be taken, vidual manuals for each item and such as legislation, equipment A risk assessment is also necessary see if they can be used together. type, the frequency of use, to deal with any emergencies that Safe use - When working at and environmental conditions. could arise during the work/exer- height or other related activities A periodic exam should be carcise. Relying upon a local emergen such as rope access, never rely ried out by a competent person. cy rescue team is not a rescue plan. on a single piece of equipment.

and could get you in severe trou- Always make sure you have an precautions Intended use - The product grinding and chafing should be